

**Little Mountain Testing Facility** PWS ID: UT29118

QUALITY. ONE MORE WAY WE KEEP LIFE FLOWING.





Each year, Little Mountain Testing Facility, operated by American Water Operations and Maintenance LLC, produces a Water Quality Report. For more information about this report, please contact American Water at 801-695-9786 or hillafb@amwater.com.

Once again, we proudly present our Annual Water Quality Report, also referred to as a Consumer Confidence Report (CCR). CCRs let consumers know what contaminants, if any, were detected in their drinking water as well as related potential health effects. CCRs also include details about where your water comes from and how it is treated. Additionally, they educate customers on what it takes to deliver safe drinking water and highlight the need to protect drinking water sources.

### **TABLE OF CONTENTS**

What is a Consumer Confidence Report	2
A message from our President	3
About Your Drinking Water Supply	4
What are the Sources of Contaminants?	5
Protecting Your Drinking Water Supply	6
About Lead	7
Important Information About Your Water  Fluoride Cryptosporidium Nitrates PFOA/PFAS	8-9
Water Quality Results	10
Definitions of Terms Used in Document	11
Water Quality Results: Detailed Charts	12-14
About Us	15
Contact Us	16

## A message from American Water- Military Services Group's President



Sean Wheatley
President, American
Water - Military Services
Group

American Water's Military Services Group owns and operates water and wastewater utilities under the Utilities Privatization program and proudly provides water and wastewater services to military communities around the country, including yours. Our Company's Vision – "We Keep Life Flowing" - drives everything we do for you, our customers. To reinforce our vision and maintain your trust, it's important that we share with you information about our commitment to providing high-quality water service.

I am pleased to provide you with the 2023 Annual Water Quality Report with detailed information about the source and quality of your drinking water. We have prepared this report using the data from water quality testing conducted for your local water system from January through December 2023.

With equal importance, we place a strong focus on acting as stewards of our environment. In all the communities we serve, we work closely with the local directorates of public works, civil engineering squadrons, local environmental departments, and state regulatory agencies to protect environmental quality, educate customers on how to use water wisely, and ensure the high quality of your drinking water every day.

At American Water, our values – safety, trust, environmental leadership, teamwork, and high performance – mean more than simply making water available "on-demand". It means every employee working to deliver a key resource for public health, fire protection, mission assurance, the economy, and the overall quality of life we all enjoy. For more information or for additional copies of this report, visit us online at www.amwater.com.

Sean Wheatley Military Services Group American Water



# ATTENTION: Landlords and Apartment Owners

Please share a copy of this notice with your tenants. It includes important information about their drinking water quality.



## WHERE YOUR WATER COMES FROM

Drinking water for the Little Mountain test annex comes from Weber Basin Water Conservancy District (WBWCD) which has multiple sources of water including groundwater wells and Pineview Reservoir. WBWCD treats the water to drinking water standards and distributes the water to multiple communities, including Little Mountain. WBWCD's annual water quality report can be found here:

https://www.weberbasin.com/Docs/CCR2023.pdf

### **Disinfection treatment:**

WBWCD delivers water to Little Mountain fully treated to drinking water standards. American Water adds additional chlorine to ensure that there is a proper disinfection residual within the compound.

## QUICK FACTS ABOUT THE LITTLE MOUNTAIN TEST FACILITY WATER SYSTEM

**Communities served:**Little Mountain test annex

**Water sources:**Weber Basin Water
Conservancy District

Average amount of water supplied to customers on a daily basis:

4,200 gallons per day.



# SPECIAL HEALTH INFORMATION

Some people may be more vulnerable to contaminants in drinking water than the general population. Immuno-compromised persons such as persons with cancer undergoing chemotherapy, persons who have undergone organ transplants, people with HIV/AIDS or other immune system disorders, some elderly, and infants can be particularly at risk from infections. These people should seek advice about drinking water from their health care providers. EPA/Centers for Disease Control and Prevention (CDC) guidelines on appropriate means to lessen the risk of infection by Cryptosporidium and other microbial contaminants are available from the Safe Drinking Water Hotline (800-426-4791).

## What are the **Sources of Contaminants**?

To provide tap water that is safe to drink, EPA prescribes regulations which limit the amount of certain contaminants in water provided by public water systems. U.S. Food and Drug Administration (FDA) regulations establish limits for contaminants in bottled water which must provide the same protection for public health.

Drinking water, including bottled water, may reasonably be expected to contain at least small amounts of some contaminants. The presence of contaminants does not necessarily indicate that water poses a health risk. More information about contaminants and potential health effects can be

obtained by calling the Environmental Protection Agency's Safe Drinking Water Hotline (800-426-4791).

The sources of drinking water (both tap water and bottled water) include rivers, lakes, streams, ponds, reservoirs, springs, aquifers and/or groundwater. As water travels over the surface of the land or through the ground, it dissolves naturally-occurring minerals and, in some cases, radioactive material, and can pick up substances resulting from the presence of animals or from human activity.

### CONTAMINANTS THAT MAY BE PRESENT IN SOURCE WATER INCLUDE:

Microbial Contaminants	such as viruses and bacteria, which may come from sewage treatment plants, septic systems, agricultural livestock operations, and wildlife.
Inorganic Contaminants	such as salts and metals, which can be naturally occurring or may result from urban storm water runoff, industrial or domestic wastewater discharges, oil and gas production, mining, or farming.
Pesticides and Herbicides	which may come from a variety of sources, such as agriculture, urban storm water runoff, and residential uses.
Organic Chemical Contaminants	including synthetic and volatile organic chemicals, which are by-products of industrial processes and petroleum production, and may also, come from gas stations, urban storm water runoff, and septic systems.
Radioactive Contaminants	which can be naturally occurring or may be the result of oil and gas production and mining activities.



# Protecting Your Drinking Water Supply

Protecting drinking water at its source is an important part of the process to treat and deliver high quality water. It takes a community effort to protect our shared water resources. This includes utilities, businesses, residents, government agencies and organizations. Everyone who lives, works, and plays in the area has a role and stake in clean water supplies.

### WHAT CAN YOU DO?

Quality drinking water starts upstream. Everyone can help maintain and improve drinking water supplies through the following actions:

- Properly dispose of pharmaceuticals, household chemicals, oils and paints.
   Materials can impact water ways if poured down the drain, flushed down the toilet, or dumped on the ground.
- Check for leaks from automobiles and heating fuel tanks. Clean up any spills using an absorbent material like cat litter. Sweep up the material and put it in a sealed bag. Check with the local refuse facility for proper disposal.
- Clean up after your pets and limit the use of fertilizers and pesticides.
- · Take part in watershed activities.

Report any spills, illegal dumping or suspicious activity to the Little Mountain Fire Department by dialing 911

### FOR MORE INFORMATION

To learn more about your water supply and local activities, visit us online at www.amwater.com or contact the regional Source Water Protection Lead, American Water, 801-695-9786 or hillafb@amwater.com.

### WHAT ARE WE DOING?

Our priority is to provide reliable, quality drinking water service for customers. The source of supply is an important part of that mission. We work to understand and reduce potential risks to your drinking water supply. Weber Basin Water Conservancy District (WBWCD) developed and maintains a **Drinking Water Source Protection Plan** under the guidance of Utah Drinking Water Source Protection Program. The intent of the program is to identify and address potential threats to drinking water supplies. Stakeholder involvement is an important part of the program. We partner with WBWCD and the Hill AFB Environmental office and participate in the monthly Water Working Group meetings to review and discuss activities at Little Mountain that can affect water quality.

## About **Lead**

If present, elevated levels of lead can cause serious health problems, especially for pregnant women and young children. Lead in drinking water is primarily from materials and components associated with service lines and facility plumbing. American Water is responsible for providing high quality drinking water but cannot control the variety of materials used in plumbing components. When your water has been sitting for several hours. you can minimize the potential for lead exposure by flushing your tap for 30 seconds to 2 minutes before using water for drinking or cooking. If you are concerned about lead in your water, you may wish to have your water tested. Information on lead in drinking water, testing methods, and steps you can take to minimize exposure is available from the Safe Drinking Water Hotline or at http://www.epa.gov/safewater/lead.

## The most common source of lead in tap water is from the customer's plumbing and their service line.

Our water mains are not made of lead: however, the water service line that carries the water from the water main in the street to your home could be. Homeowners' service lines may be made of lead, copper, galvanized steel or plastic. You can assess your service line material where it enters your home, typically in your basement, crawl space or garage, near the inlet valve.

### **MINIMIZING YOUR POTENTIAL EXPOSURE**

You cannot see, smell or taste lead, and boiling water will not remove lead. Here are steps you can take to reduce your potential exposure if lead exists in your home plumbing.

### CHECK YOUR PLUMBING AND SERVICE LINE

If you live in an older home, consider having a licensed plumber check your plumbing for lead. If your service line is made of lead, and you're planning to replace it, be sure to contact us at 801-695-9786



**1. Flush your taps.** The longer the water lies dormant in your home's plumbing, the more lead it might contain. If the water in your faucet has gone unused for more than six hours, flush the tap with cold water for 30 seconds to two minutes before drinking or using it to cook. To conserve water, catch the running water and use it to water your plants.



2. Use cold water for drinking and cooking. Hot water has the potential to contain more lead than cold water. If hot water is needed for cooking, heat cold water on the stove or in the microwave.



3. Routinely remove and clean all faucet aerators.



4. Look for the "Lead Free" label when replacing or installing plumbing fixtures.



5. Follow manufacturer's instructions for replacing water filters in household appliances, such as refrigerators and ice makers, as well as home water treatment units and pitchers. Look for NSF 53 certified filters.



6. Flush after plumbing changes. Changes to your service line, meter, or interior plumbing may result in sediment, possibly containing lead, in your water supply. Remove the strainers from each faucet and run the water for 3 to 5 minutes.

# Important Information About **Drinking Water**

### **FLUORIDE**

Fluoride is a naturally occurring substance that can be present in drinking water from two sources:

- 1. By nature when groundwater contacts fluoride-containing minerals naturally present in the earth; or
- **2.** By a water purveyor adding fluoride to the water system.

Drinking water delivered to Little Mountain by Weber Basin Water Conservancy District may contain naturally-occurring fluoride from groundwater sources. American Water does not add fluoride to the water system. If you have any questions on fluoride, please contact us at (801) 695-9785 or hillafb@amwater.com.

### **PFAS**

Per- and polyfluoroalkyl substances (PFAS) are manufactured chemicals used in many household products including nonstick cookware (e.g., Teflon™), stain repellants (e.g., Scotchgard™), and waterproofing (e.g., GORE-TEX™). They are also used in industrial applications such as in firefighting foams and electronics production. There are thousands of PFAS chemicals, and they persist in the environment. Two well-known PFAS chemicals are perfluorooctanoic acid (PFOA) and perfluorooctane sulfonic acid (PFOS). These were phased out of production in the United States and replaced by hexafluoropropylene oxide-dimer acid (commonly known as GenX), perfluorobutane sulfonic acid (PFBS) and others.

American Water and Bio Environmental performed voluntary sampling to better understand occurrence of certain PFAS in drinking water sources in 2016 and 2020. This sampling allows us to be better prepared as U.S. EPA is currently developing drinking water standards for six PFAS chemicals – PFOA (4 ppt), PFOS (4 ppt) and GenX, PFBS, PFNA, and PFHxS as a group using a Hazard Index of 1. For more information on the proposed PFAS drinking water standards, please visit https://www.epa.gov/pfas.

The science and regulation of PFAS and other contaminants is always evolving, and American Water strives to be a leader in research and development. PFAS contamination is one of the most rapidly changing areas in the drinking water field. We have invested in our own independent research, as well as engaging with other experts in the field to understand PFAS occurrence in the environment. We are also actively assessing treatment technologies that can effectively remove PFAS from drinking water, because we believe that investment in research is critically important to addressing this issue.





### **CRYPTOSPORIDIUM**

Cryptosporidium is a microbial pathogen found in surface water throughout the U.S. Although filtration removes Cryptosporidium, the most commonly-used filtration methods cannot guarantee 100 percent removal. Our monitoring indicates the presence of these organisms in our source water and/or finished water. Current test methods do not allow us to determine if the organisms are dead or if they are capable of causing disease. Ingestion of Cryptosporidium may cause cryptosporidiosis, an abdominal infection. Symptoms of infection include nausea, diarrhea, and abdominal cramps. Most healthy individuals can overcome the disease within a few weeks. However, immuno-compromised people, infants and small children, and the elderly are at greater risk of developing life-threatening illness. We encourage immuno-compromised individuals to consult their doctor regarding appropriate precautions to take to avoid infection. Cryptosporidium must be ingested to cause disease, and it may be spread through means other than drinking water.

### **NITRATES**

Nitrate in drinking water at levels above 10 ppm is a health risk for infants of less than six months of age. High nitrate levels in drinking water can cause blue baby syndrome. Nitrate levels may rise quickly for short periods of time because of rainfall or agricultural activity. If you are caring for an infant you should ask advice from your health care provider.



# Water Quality **Results**

## **WATER QUALITY STATEMENT**

We are pleased to report that during calendar year 2023, the results of testing of your drinking water complied with all state and federal drinking water requirements.

For your information, we have compiled a list in the table below showing the testing of your drinking water during 2023. The Utah Division of Drinking Water allows us to monitor for some contaminants less than once per year because the concentration of the contaminants does not change frequently. Some of our data, though representative, are more than one year old.

## **Definition of Terms**

# These are terms that may appear in your report.

**Action Level (AL):** The concentration of a contaminant, which, if exceeded, triggers treatment or other requirements, that a water system must follow.

**Level 1 Assessment:** A Level 1 assessment is a study of the water system to identify potential problems and determine (if possible) why total coliform bacteria have been found in our water system.

Level 2 Assessment: A Level 2 assessment is a very detailed study of the water system to identify potential problems and determine (if possible) why an E. coli MCL violation has occurred and/or why total coliform bacteria have been found in our water system on multiple occasions.

**LRAA:** Locational Running Annual Average

### **Maximum Contaminant Level (MCL):**

The highest level of a contaminant that is allowed in drinking water. MCLs are set as close to the MCLGs as feasible using the best available treatment technology. See also Secondary Maximum Contaminant Level (SMCL).

Maximum Contaminant Level Goal (MCLG): The level of a contaminant in drinking water below which there is no known or expected risk to health. MCLGs allow for a margin of safety.

Maximum Residual Disinfectant Level (MRDL): The highest level of disinfectant allowed in drinking water. There is convincing evidence that addition of a disinfectant is necessary for control of microbial contaminants.

Maximum Residual Disinfectant Level Goal (MRDLG): The level of a drinking water disinfectant below which there is no known or expected risk to health. MRDLGs do not reflect the benefits of the use of disinfectants to control microbial contaminants.

**MFL:** Million fibers per liter.

micromhos per centimeter (μmhos/ cm): A measure of electrical conductance.

NA: Not applicable

ND: Not detected

**Nephelometric Turbidity Units (NTU):** Measurement of the clarity, or turbidity, of the water.

**pH:** A measurement of acidity, 7.0 being neutral.

## picocuries per liter (pCi/L):

Measurement of the natural rate of disintegration of radioactive contaminants in water (also beta particles).

**parts per billion (ppb):** One part substance per billion parts water, or micrograms per liter.

**parts per million (ppm):** One part substance per million parts water, or milligrams per liter.

**parts per trillion (ppt):** One part substance per trillion parts water, or nanograms per liter.

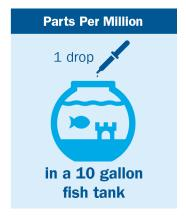
**Secondary Maximum Contaminant Level (SMCL):** Secondary MCLs are set to protect the odor, taste, and appearance of drinking water.


TON: Threshold Odor Number


**Treatment Technique (TT):** A required process intended to reduce the level of a contaminant in drinking water.

**%:** Percent

### **MEASUREMENTS**







## Water Quality **Results**

American Water Military Service Group – Hill AFB conducts extensive monitoring to determine if your water meets all water quality standards. The detections of our monitoring are reported in the following tables. While most monitoring was conducted in 2023, certain substances are monitored less than once per year because the levels do not change frequently. For help with interpreting the tables below, see the "Definition of Terms Used in This Report" on the previous page.

### **HOW TO READ THIS TABLE (FROM LEFT TO RIGHT)**

- Starting with Substance (with units), read across.
- Year Sampled is usually in 2023, but may be a prior year.
- A Yes under Compliance Achieved means the amount of the substance met government requirements.
- MCLG/MRDLG is the goal level for that substance (this may be lower than what is allowed).
- MCL/MRDL/TT/Action Level shows the highest level of substance (contaminant) allowed.
- Highest, Lowest or Average Compliance Result represents the measured amount detected.
- Range tells the highest and lowest amounts measured.
- Typical Source tells where the substance usually originates.

Some unregulated substances are measured, but maximum contaminant levels have not been established by the government. These contaminants are shown for your information.

NOTE: Regulated contaminants not listed in this table were not found in the treated water supply.

LEAD AND COPPER MONITORING PROGRAM - At least 5 tap water samples collected at customers' taps every 3 years													
Substance (with units)	Year Sampled	Compliance Achieved	MCLG	Action Level (AL)	90 <sup>th</sup> Percentile	No. of Premise Sample	es	Locations Above Action Level	Typical Source				
Lead (ppb)	2023	Yes	15	15	1.6			0	Corrosion of building plumbing systems.				
Copper (ppm)	2023	Yes	1.3	1.3	1.3 0.987			0	Corrosion of building plumbing systems.				
	REVI	SED TOTAL CO	OLIFOR	M RULE - At I	east 1 samples	collected e	ach n	nonth in the dist	tribution system				
Substance (with units)	Year Sampled	Compliance Achieved	M	ICLG	MCL		CL Highest No. Samples		Typical Source				
Total Coliform <sup>1</sup>	2023	Yes	1	N/A TT	TT = No more than 1 positive monthly sample		· · · · · · · · · · · · · · · · · · ·		·		0		Naturally present in the environment.
E. Coli <sup>2</sup>	2023	Yes		0 T	TT = No confirmed samples		TT = No confirmed samples			0	Human and animal fecal waste.		

NOTE: Coliforms are bacteria that are naturally present in the environment and are used as an indicator of the general bacteriological quality of the water. We are reporting the highest percentage of positive samples / highest number of positive samples in any month.

<sup>1</sup> The Treatment Technique for Total Coliforms requires that if the maximum percentage OR number of total coliform positive samples are exceeded a system assessment must be conducted, any sanitary defects identified, and corrective actions completed. Additional Level 1 Assessments or Level 2 Assessments are required depending on the circumstances.

The Treatment Technique for E. Coli requires that for any total coliform positive routine sample with one or more total coliform positive check samples and an E. coli positive result for any of the samples a Level 2 Assessment must be conducted, any sanitary defects identified, and corrective actions completed. The E. Coli MCL is exceeded if routine and repeat samples are total coliform-positive and either is E. coli-positive, or the system fails to take repeat samples following an E. coli-positive routine sample, or the system fails to analyze total coliform-positive repeat samples for E. coli.

DISINFECTION BYPRODUCTS - Collected in the Distribution System											
Substance (with units)	Year Sampled	Compliance Achieved	Typical Source								
Total Trihalomethanes (TTHMs) (ppb)	2023	Yes	NA	80	69.1	ND to 53.6	By-product of drinking water disinfection.				
Haloacetic Acids (HAAs) (ppb)	2023	Yes	NA	60	ND	ND to 1.3	By-product of drinking water disinfection.				

NOTE: Compliance is based on the running annual average at each location (LRAA). The Highest LRAA reflects the highest average at any location and the Range Detected reflects all samples used to calculate the running annual averages.

DISINFECTANTS - Collected in the Distribution System and at the Treatment Plant											
Substance (with units)	Year Sampled	Compliance Achieved	MRDLG	MRDL	Highest Compliance Result	Range Detected	Typical Source				
Entry Point Chlorine Residual (ppm)	2023	Yes	4	4	1.24	0.15 to 1.24	Water additive used to control microbes.				
Distribution System Chlorine Residual (ppm)	2023	Yes	4	4	1.06	0.02 to 1.06	Water additive used to control microbes.				

# Substance (with units) Year Sampled Average or Range Detected DH is a measure of the acid/base properties of water.

### **PFAS**

American Water performed voluntary sampling in 2020 to better understand the occurrence of certain PFAS in drinking water sources. This sampling allows us to understand how our water compares against the non-enforceable Health Advisory Level set by U.S. EPA. Sampling also allows American Water to be better prepared as U.S. EPA is currently developing drinking water standards for PFOA and PFOS.

UNREGULATED PERFLUORINATED COMPOUNDS									
Parameter	Units	Average Result	Range Detected	Typical Source					
Perfluorooctanoic Acid (PFOA)	ppt	ND	ND	Manufactured chemical(s); used in household goods for stain,					
Perfluorooctanesulfonic Acid (PFOS)	ppt	ND	ND	grease, heat and water resistance					

PFAS are not regulated in Utah. In 2022, U.S. EPA set health advisory levels for four PFAS chemicals – PFOA (0.004 part per trillion (ppt)), PFOS (0.02 ppt), GenX (10 ppt), and PFBS (2,000 ppt). Based on current analytical methods, however, the health advisory levels for PFOA and PFOS are below the level of both detection (determining whether or not a substance is present) and quantitation (the ability to reliably determine how much of a substance is present). This means that it is possible for PFOA or PFOS to be present in drinking water at levels that exceed health advisories even if testing indicates no level of these chemicals. U.S. EPA is currently developing drinking water regulations for PFOA and PFOS that take these challenges into consideration and American Water will take appropriate actions to meet any new regulations. Finally, PFAS chemicals are unique, so two PFAS chemicals at the same level typically do not present the same risk. Therefore, you should not compare the results for one PFAS chemical against the results of another. For more information on PFAS, please visit <a href="https://www.epa.gov/pfas">https://www.epa.gov/pfas</a>.

## **Weber Basin Water Conservancy District**

Weber Basin CENTRAL-This data is from samples from 2017 through 2022 (Fluoride & Nitrate from only 2023)

Parameter	Average	Lowest	Highest	MCL	MCLG	Violation	Typical Source
Antimony (ppb)	0.440	ND	0.800	6	6	No	Discharge from petroleum refineries; fire retardants
Arsenic (ppb)	0.260	ND	1.30	10	0	No	Erosion of natural deposits; runoff from orchards
Barium (ppb)	0.109	0.0770	0.179	2	2	No	Erosion of natural deposits; discharge of drilling wastes
Fluoride <sup>3</sup> (ppm)	0.658	0.0450	1.409	4	4	No	Erosion of natural deposits
Nitrate as N (ppm)	0.600	0.338	1.12	10	10	No	Runoff from fertilizer use; erosion of natural deposits
Selenium (ppb)	0.400	ND	0.700	50	50	No	Erosion of natural deposits; discharge from mines
Sodium (ppm)	38.9	22.5	47.6	NA <sup>1</sup>	NA	NA	Erosion of natural deposits
Sulfate (ppm)	32.4	7.00	43.7	1,0002	NA	No	Erosion of natural deposits
Total Dissolved Solids (ppm)	385	352	444	2,000 <sup>2</sup>	NA	No	Erosion of natural deposits

- 1) The State of Utah Requires monitoring of sodium even though no MCL has been established.
- 2) The MCL for sulfate and total dissolved solids is established by the State of Utah.
- 3) The District does not add fluoride to water delivered to Weber County.

# Regulated Microbiological Contaminants - Collected at the Treatment Plant Weber Basin CENTRAL - These data are derived from continuous measuring data collected in 2023

Contaminants	Year Sampled	Percent of Time Meeting below the MCL Monthly	Highest Single Measurement	MCL	MCLG	Violation	Typical Source
Turbidity-Weber Basin South WTP	2023	100%	0.03 NTU	0.3 NTU	0 NTU	No	Soil runoff
Turbidity-Davis North WTP	2023	100%	0.06 NTU	0.3 NTU	O NTU	No	Soil runoff

# Regulated Volatile Organic Contaminants, "Disinfection Byproducts" Weber Basin CENTRAL – These data are derived from samples collected in 2023

Contaminants (units)	LRAA	Lowest	Highest	MCL	MCLG	Violation	Typical Source
Total Trihalomethanes (ppb)	31.2	12.5	57.7	80	NA	No	By-product of drinking water disinfection
Total Haloacetic Acids (ppb)	19.9	7.2	33.8	60	NA	No	By-product of drinking water disinfection

# Regulated Radioactive Contaminants Weber Basin CENTRAL - These data are derived from samples collected between 2015 and 2023

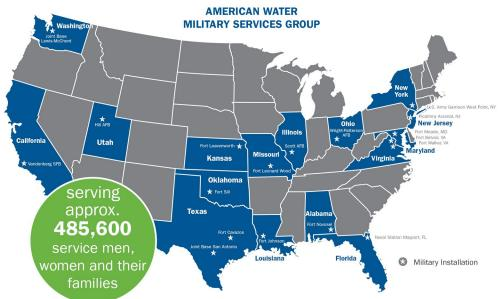
Contaminants (units)	Average	Lowest	Highest	MCL	MCLG	Violation	Typical Source
Gross Alpha Particles (pCi/L)	0.814	ND	2.60	15	0	No	Erosion of natural deposits
Gross Beta Particles (pCi/L)	2.52	0.050	4.40	50	0	No	Decay of natural & man-made deposits
Radium-226 and -228 (pCi/L)	0.698	0.060	1.70	5	0	No	Erosion of natural deposits



## **About Us**

American Water (NYSE: AWK) is the largest regulated water and wastewater utility company in the United States. With a history dating back to 1886, We Keep Life Flowing® by providing safe, clean, reliable and affordable drinking water and wastewater services to more than 14 million people with regulated operations in 14 states and on 18 military installations. American Water's 6,500 talented professionals leverage their significant expertise and the company's national size and scale to achieve excellent outcomes for the benefit of customers, employees, investors and other stakeholders.

**American Water's Military Services Group**, a subsidiary of American Water, owns, operates and maintains water and/or wastewater assets at 18 military installations. For more information, visit amwater.com/militaryservices.



# MILITARY SERVICES SITE LOCATIONS

### **ALABAMA**

Fort Novosel

#### **CALIFORNIA**

Vandenberg Space Force Base

### **FLORIDA**

Naval Station Mayport

### **ILLINOIS**

Scott Air Force Base

### KANSAS

Fort Leavenworth

### LOUISIANA

Fort Johnson

### **MARYLAND**

Fort Meade

#### MISSOURI

Fort Leonard Wood

### **NEW JERSEY**

Picatinny Arsenal

### **NEW YORK**

U.S. Army Garrison West Point

#### OHIO

Wright-Patterson Air Force Base

### **OKLAHOMA**

Fort Sill

### **TEXAS**

Fort Cavazos

Joint Base San Antonio

### UTAH

Hill Air Force Base

#### **VIRGINIA**

Fort Walker

Fort Belvoir

### **WASHINGTON**

Joint Base Lewis-McChord

## How to **Contact Us**

If you have any questions about this report, your drinking water, or service, please contact American Water, Monday to Friday, 7 a.m. to 5 p.m. at 801-695-9786 or hillafb@amwater.com



### WATER INFORMATION SOURCES

United States Environmental Protection Agency (USEPA): <a href="https://www.epa.gov/safewater">www.epa.gov/safewater</a>

Safe Drinking Water Hotline: (800) 426-4791

Centers for Disease Control and Prevention: www.cdc.gov

American Water Works Association: www.awwa.org

Water Quality Association: www.wqa.org

National Library of Medicine/National Institute of Health: www.nlm.nih.gov/medlineplus/drinkingwater.html

**Utah Division of Drinking Water:** 801-536-4200 www.deq.Utah.gov/division-drinking-water

This report contains important information about your drinking water. Translate it, or speak with someone who understands it.

Este informe contiene información importante sobre su agua potable. Tradúzcalo o hable con alguien que lo entienda bien.

Ntawm no yog daim ntawv tshaj qhia uas muaj cov ntaub ntawv tseem ceeb hais txog koj cov dej haus. Txhais nws, los sis tham nrog ib tus neeg uas nkag siab txog nws.

這是關於您的水質的十分重要的資訊。翻譯此資訊或和了解此資訊的人通話。

इस रिपोर्ट में आपके पीने के पानी के बारे में महत्वपूर्ण जानकारी है। इसका अनुवाद करें, या इसे समझने वाले किसी व्यक्ति से बात करें।

Этот отчет содержит важную информацию о Вашей питьевой воде. Переведите его или обратитесь к кому-либо, кто понимает ее.

Ang ulat na ito ay may taglay na mahalagang impormasyon tungkol sa inyong inuming tubig. Isalin ito sa ibang wika, o makipag-usap sa isang tao na naiintindihan ito.

Đây là thông tin rất quan trọng về chất lượng nước của quý vị. Xin quý vị dịch ra hoặc nhờ ai đó có thể hiểu được thông tin này.